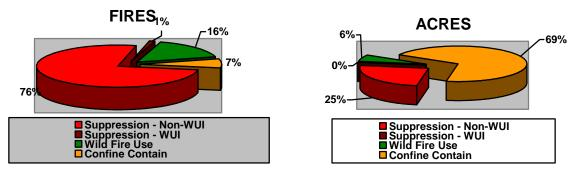


The Salmon-Challis NF had a below average number of fires, but experienced the third highest acres on record. On 8/7 and 8/8 the forest detected 27 fires during the two day period.

2006	TOTAL	LIGHTNING	HUMAN
FIRES	87	83	4
ACRES	82,433	82,432	1



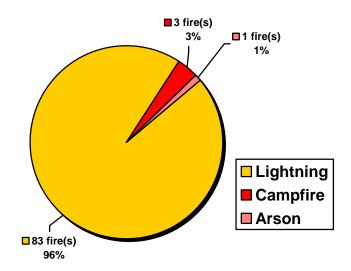
	Suppression - Regular	Suppression - WUI	Wild Fire Use	Confine Contain	071 ^ FI	Rural* Assist	Boundary Assist
FIRES	66	1	14	6		5	10
ACRES	20,293	0	5,198.35	56,942	S Z	105	N/A

<u>Trends</u>

The table lists some statistics comparing the average annual acres burned and median acres burned over several periods. The median acres reported annual has continued to climb throughout most selected periods.

	YEARS	Average FIRES	Average Annual Acres	Median Annual Acres
<u>5 year</u>	2002-2006	96	40,294	37,687
<u>10 year</u>	1997-2006	106	67,920	21,297
<u>20 year</u>	1987-2006	124	42,912	9,459
<u>30 year</u>	1977-2006	112	33,649	7,411

Fires by Statistical Cause (Rounded to the nearest Percent)



Type	Fires	Percent
Lightning	83	96%
Equipment	0	
Smoking	0	
Campfire	3	3%
Debris	0	
Railroad	0	
Arson	1	1%
Children	0	
Misc/UNK	0	

Large Fire Summary

Sal	mon Challis	Large Fire	es 2006
FIRE NAM	_	Out Date	FINAL SIZE
	<u>Date</u>		
Boundary Com	plex		0
 Bounda 	ry 8-3-06	11-13-06	11,005
 North El 	k 8-21-06	11-13-06	6,099
Knapp 2	9-7-06	10-31-06	633
 East Elk 	9-21-06	9-20-06	724
 Mountai 	n 8-21-06	11-13-06	2,329
Meadow	1		
Middle Fork Co	mplex		0
Trail Cre	eek 8-7-06	11-13-06	35,122
 Sheldon 	Peak 8-21-06	10-31-06	2,384
Cub	8-8-06	10-31-06	3,908
Woodtic	k 8-8-06	10-31-06	480
Potato	7-27-06	9-20-06	18,236
Zane	8-7-06	9-20-06	218
Elkhorn	7-20-06	9-21-06	1,002
Garden Creek	8-7-06	9-21-06	78
		13 Fires	for 82,218 acres

Incident Management Team Summary

	Incident Manage	ment Team	IS	_
FIRE NAME	<u>IMT</u>	<u>ICS</u> TYPE	<u>Team</u> <u>1st Day</u>	Dates Last Day
Boundary Complex				
Boundary	Frank Cummings	ICT3	8-8	8-9
North Elk	Jerry Brunner	ICT2	8-10	8-23
Knapp 2	Larry Raley	ICT2	8-24	9-1
East Elk	Kim Martins	ICT1	9-2	9-10
Mountain Meadow	Paul Broyles	ICT1	9-11	9-15
	Beth Lund	ICT2	9-16	9-20
Middle Fork Complex	Larry Svalberg	FUMT	8-14	8-15
				(+8-17)
Trail Creek	Gary Cones	FUMT	8-16	8-28
Sheldon Peak	Jay Perkins	FUMT	8-29	9-14
Cub	Beth Lund	ICT2	9-15	9-19
Woodtick				
Potato Fire	Ken Rogers	ICT3	7-27	7-28
Zane Fire	Nick Lunde	ICT2	7-29	8-6
	Paul Broyles	ICT1	8-7	8-22
	Bill VanBruggen	ICT2	8-23	8-26
	Larry Raley	ICT2	8-27	8-27
	Pat Davis	ICT3	8-28	10-31
Elkhorn	Ivan Smith	ICT3	7-20	7-23
	Nick Lunde	ICT2	7-23	7-28
	Dave Hade	ICT3	7-29	10-01
Garden Creek	Baines	ICT3	8-08	8-12
	TOTAL	13 Fires	5	

Wildland Fire Use Summary

The Salmon / Challis Forest managed 14 Wildland Fire Use (WFU) fires in the Frank Church Wilderness that involved a total of 10 acres managed for resource benefit.

START DATE	NAME	ACRES	OUT DATE
5/22/2006	Sleeping Deer	.1	6/27/06
6/27/2006	Loon Creek Point	.1	7/6/06
7/24/2006	Little Soldier	.1	9/20/06
8/10/2006	Big Baldy	.1	9/20/06
8/11/2006	Soldier	78	11/8/2006
8/21/2006	East Elk	724	9/20/2006
8/7/2006	Lost Lake	2	9/20/2006
8/7/2006	Thomas	.25	9/20/2006
8/7/2006	Deer	5	9/20/2006
8/7/2006	Thicket	.1	9/20/2006
8/8/2006	Cub	3,908	10/31/2006
8/8/2006	Norton	.1	9/20/2006
8/8/2006	Elkhorn 2	.5	9/20/2006
8/9/2006	Woodtick	480	10/31/2006
TOTALS	14 fires	5,198	

Salmon Challis NF Annual Fire Report 2006

Prescribed Fire Summary

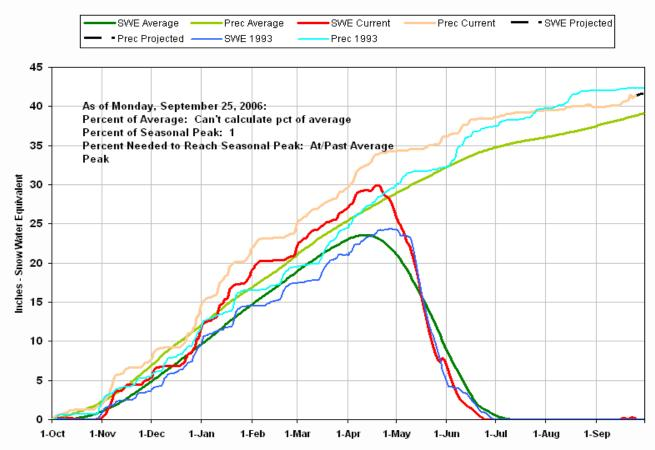
The Forest treated 9,568 acres on 10 management-ignited burns in 2006.

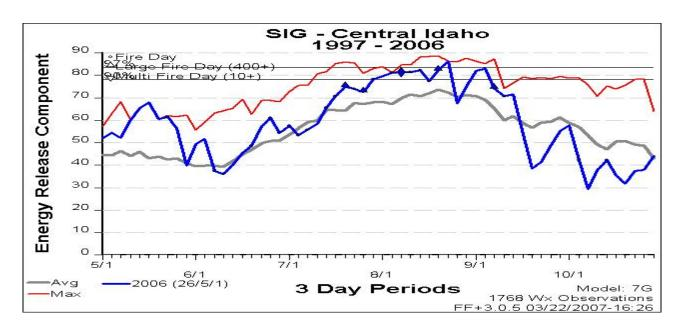
BURN NAME	BURN TYPE	ACRES	DISTRICT
		BURNED	
North Zone Pile Burns	Pile Burn	136	
South Zone Pile Burns	Pile Burn	489	
Stanley Interface RX	Prescribed	40	Yankee Fork RD
Bear Trap	Prescribed	53	North Fork RD
Herd Creek	Prescribed	4,800	Yankee Fork RD
Eddy Basin	Prescribed	200	Challis RD
Silver Creek	Prescribed	700	Salmon-Challis RD
Basin Creek	Prescribed	2850	Yankee Fork RD
Boulder Basing	Prescribed	275	North Fork RD
Misc Pile Burn	Pile Burn	25	
TOTALS:	10 RX Fires	9,568 Acres	

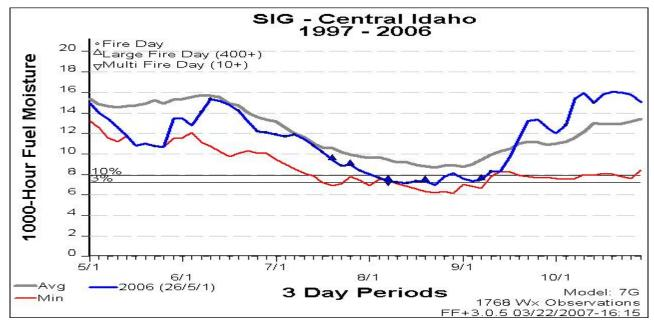
Seasonal Weather and Severity

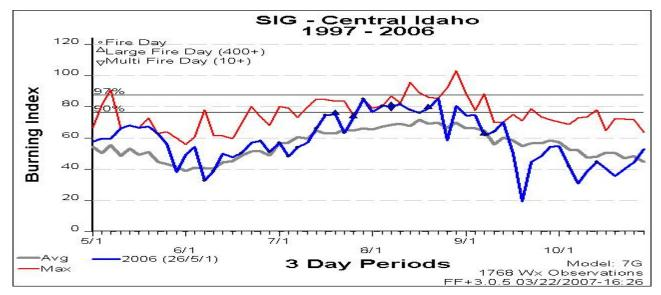
Central Idaho had near normal indices for most of the year except May and August where slightly higher conditions existed for BI's and ERC's.

Salmon Basin 2006 Snowpack Graph (22 Sites)









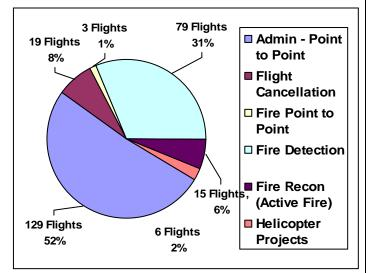
Salmon Challis NF Annual Fire Report 2006



The Salmon Challis NF remains one of the top three units for processed flight invoices. Overall, the Salmon-Challis NF has declined about 1,000 invoices compared to 2003.

The chart on the right shows the Central Idaho Dispatch use for flight following use request for 2006 (IA fire dispatches excluded). 260 flight requests were made to the dispatch aviation desk, of which 52% were for point to point non-fire fixed wing flights.

Overall, the Salmon-Challis NF resources transported 4,588 passengers and 740,490 pounds of cargo for fire and non fire missions for 2006.





Fixed-Wing

Fixed-Wing Flight accounts for a great deal of transportation of recreational and fire detection flights on the Salmon-Challis. Three main vendors are utilized: In Salmon we have Salmon Air Taxi, and McCall Aviation. In Challis we have Middle Fork Aviation.

User	Crew & Pax	Cargo (LB)	Flight Hours	Flight Cost	Total Cost
Fire	164	6575	247.09	\$76,410	\$78,618
Administrative	360	34,810	180.78	\$56,435	58,095
TOTAL	524	41,385	427.87	\$132,845	136,713

Helicopter:

The Salmon Challis contracted two exclusive-use Type III helicopters, one Type II helicopter and hosted one national Type 2 helicopter.

Helicopters transported almost 4,000 passengers and 700,000 pounds of cargo in 2006 (CY).

Helicopter	Rappel Missions (operational)	Cargo Let- Downs	Personnel Transported	Cargo Transported (LB)	Water Dropped (Gal.)	Flight Hours	Flight Cost	Total Contract Cost
H401 (7NA Indianola –T3	10	15	532	47,146	136,005	128.2	\$104,050	324,477
H-405 (6HE) Challis – T3	28	14	728	100,705	26,274	182.5	\$143,150	357,883
H-402 (361) Moyer – T2	11	20	732	284,711	105,253	175.1	\$248,512	401,513
H-404 (224HT) National –T2	23	12	1,978	266,543	461,484	351.1	0	512,951
Totals*	72	61	3,970	699,105	729,016	837	\$495,712	\$1,596,824
*Source: Manage	ers Reports							

Page 6 of 9

Salmon Challis NF Annual Fire Report 2006

Idaho Fish & Game

Idaho Fish & Game for flight following flight represent a large portion of dispatch aviation activity for the year. This is done under an agreement between the Forest, Salmon BLM and Idaho Fish and Game.

Start Date	Project Name	Days Flight Followed
01/23/2006	F&G Telemetry Flights	79
01/25/2006	F&G Big Game Survey	27
02/18/2006	F&G Payette Big Game	1
06/09/2006	F&G Elk Capture	5
07/17/2006	F&G SMN-79U	1
09/05/2006	Chinook Salmon Spawning	2
09/07/2006	Salmon Redd Survey	5
12/06/2006	F&G Big Game Survey	8
	Total Days of Flight F	ollowing: 128 days

Personnel Employed on Wildfire Pre Suppression and Suppression Activities	Unit: Salmon -Cha Calendar Year	
The Suppression and Suppression Activities	2	006
	Subtotal	Total
 Regular appointed personnel Full time fire management (20 pay periods or more) 	20	
B. Part time fire management	33	
C. Others used on pre suppression sometime during the year	0	
D. Others used in suppression (excluding a, b, and c)	50	
E. Total $(a + b + c + d)$	103	103
2. Seasonal or short term personnel	63	
A. Regular fire control (crews, patrol, lookouts, etc)	05	
B. Others (BD, KV, BR, R&T, etc.) Some time on fire work	0	
C. Emergency firefighters (exclude those under a or b)	180	
D. Total $(a + b + c)$	449	449
3. Total number of casuals employed on fire suppression (each reemployment counts as an employment)	0	219
4. Number of casuals (included in item 3) employed for the first time (an Estimate is adequate)	56	0
5. Grand Total $(1e + 2d + 3)$		777

11. Form FS-5100-9, Land Ownership Protection Report

USDA-FOREST SERVICE							Calendar Year 2006		
LAND OWNERSHIP PROTECTION REPORT (Summary of acres by states)							Region R-4 Salmon Challis NF		
STATE	INSIDE FOREST SERVICE PROTECTION BOUN PROTECTED BY THE FOREST SERVICE						DARIES	National Fore S&P LAND Land Protect	
	State and Private Land							PROTECTED	Others
	Fee Basis	Offset Basis	Reimburse Suppression	Without Reimbursement	Other Federal	N F Land	Total	and FS	
Salmon/Challis NF	0	0	0	0	0	4,400,000	4,400,000		
	0	0	0	0	0	0	0		
	0	0	0	0	0	0	0		
	0	0	0	0	0	0	0		
	0	0	0	0	0	0	0		
Total	0	0	0	0	0	4,400,000	4,400,000		